



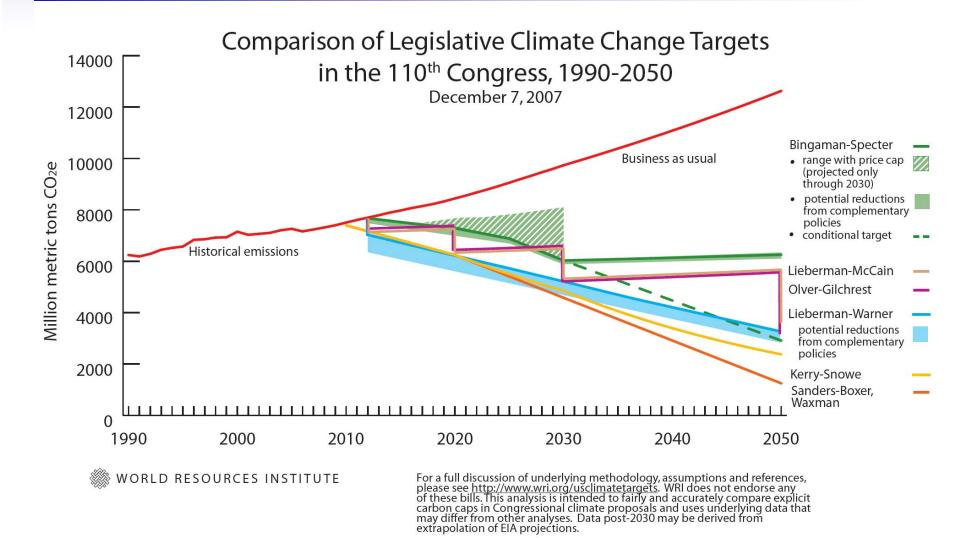
Impact of Offsets on Compliance Challenge for the Electric Sector

EPRI GHG Offset Policy DialogueWorkshop 1

June 26, 2008

Victor Niemeyer
Technical Executive

U.S. Climate Policy Proposals Focused on Cutting Emissions Below Historic Levels



Electric Sector is Major Source of Emissions

Electric sector's share of national total (2006)

- •33% of total GHGs
- •39% of total CO₂

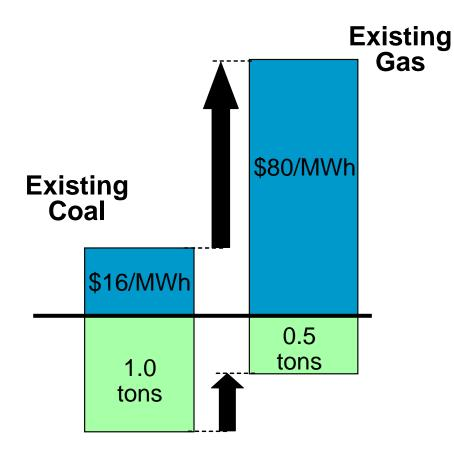
Shares within the electric sector CO₂

• 15% from natural gas (\$12.5/MMBtu)

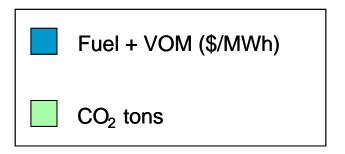
•83% from coal (\$2.5/MMBtu)



Redispatching Existing Gas Over Existing Coal



- Extra cost/MWh: \$64
- 0.5 tons CO₂ reduced
- Cost/ton: \$128





Potential Near-Term Electric Sector Impacts of a Stringent CO₂ Emission Reduction Policy

- No large-scale, low-cost GHG abatement options available in the near-term.
- The cost to reduce large amounts of GHG emissions in the near-term will be high
 - Can be accomplished with real-time fuel-switching via changes in power plant dispatch from coal to gas
 - Recent EPRI modeling suggests ~\$100/tCO₂
 - Will cause large increases in retail electricity prices
- •CO₂ prices also could be volatile in the near-term as any new U.S. cap and trade scheme evolves.



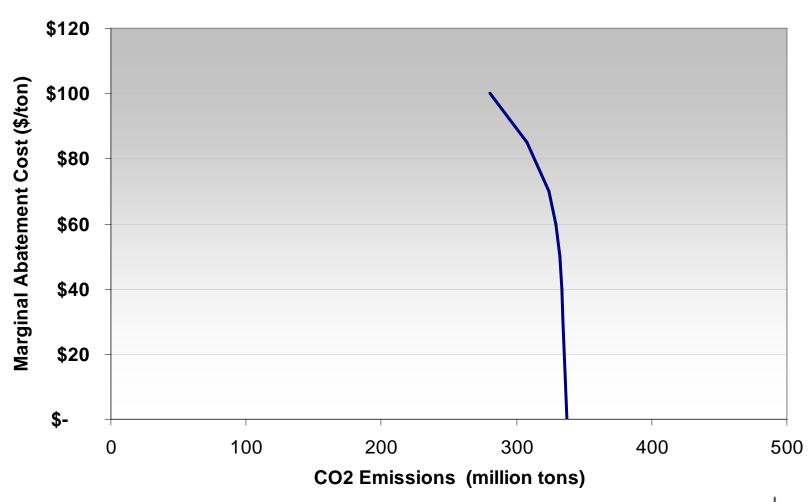
Modeling System Integrates All Major Options for Reducing Electric Sector CO₂ Emissions

- Combines three CO₂ reduction activities for generation in integrated cost-minimizing mix
 - Redispatch existing generation
 - Add new generation to cover growth and retirements
 - Add new generation to cut existing source emissions
- Reflects lead times to build new capacity
- Includes role of customer load response to higher power prices (and the interaction over time w. needs for new generation)
- Result is "Emission Abatement Curve" showing what reductions occur at what CO₂ price



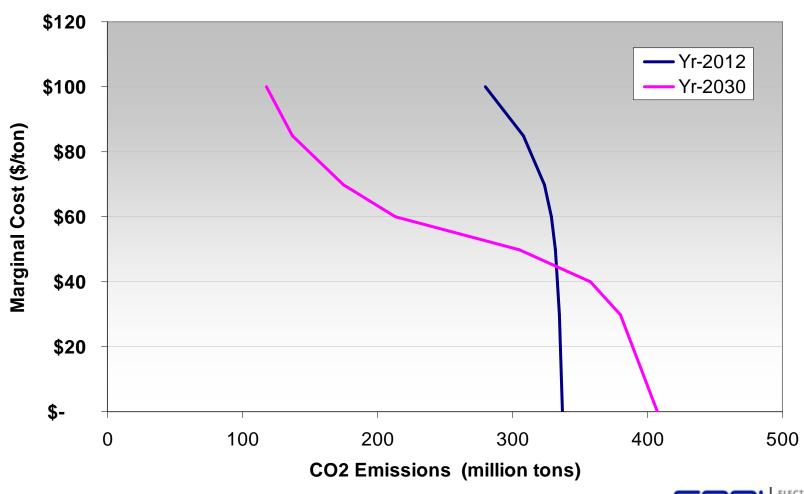
Electric Sector Demand for Emissions Will be Insensitive to Allowance Prices in Near-term

2012 CO2 Emissions Abatement Curve for WECC Region



Greater Long-term Opportunities to Cut Emissions from Price Response and New Generation

CO2 Emissions Abatement Curves for WECC Region



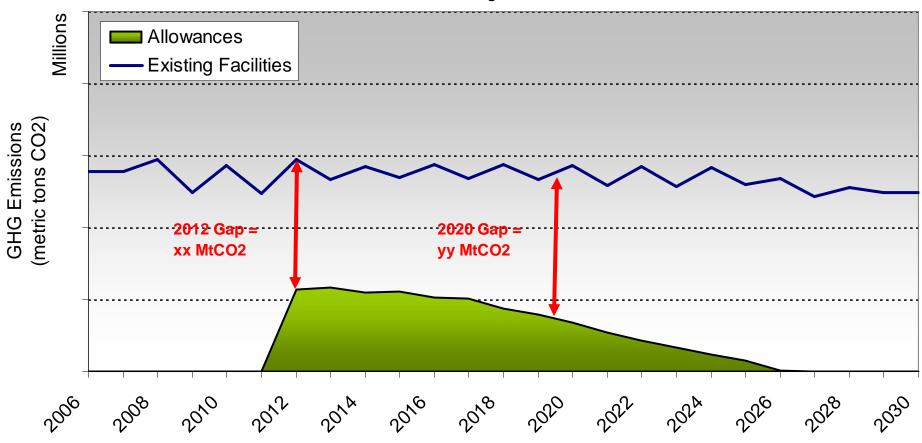
Implications for Offset Programs

- Steepness of abatement curve means small increase in supply of offsets can have tremendous impact on lowering compliance costs
- Steeper near-term slope means early availability of offsets particularly critical to cost containment
- Uncertainty in offset supply magnifies CO₂ price volatility
 - Resolution of regulatory uncertainty lowers volatility (and vice versa)



Emission Reductions from a Utility Perspective

Projected "Compliance "Gap" PowerCo Existing Facilities



Cap and Trade Compliance Options

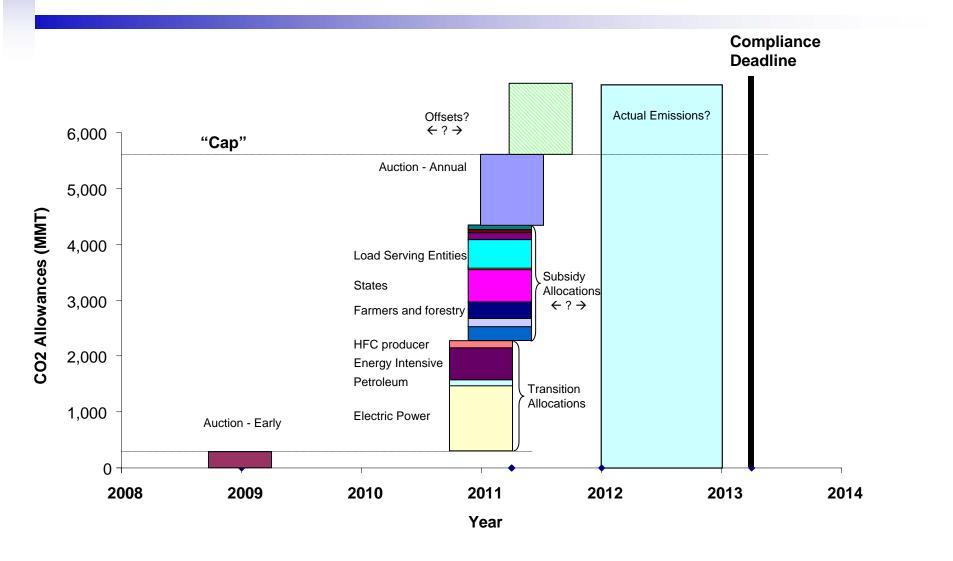
IF GHG allowance allocations are less than expected GHG emissions, THEN electric companies can achieve compliance by choosing the least-cost option of:

- Internal GHG abatement
- Buy power on the market
- Buy GHG allowances in the market
- Buy or develop GHG offsets





Timing of Allowance Distribution and Compliance for Illustrative Policy Starting in 2012





Conclusions

- Abatement curves likely to be very steep, especially during early years of program implementation
- For electric sector abatement in short term could cost over \$100/ton
- Offset supply could dramatically lower allowance prices needed to meet the cap
- Uncertainty in availability of offsets will have big impact on allowance price volatility
- Some of greatest value could be in early years of program implementation when abatement options are limited

